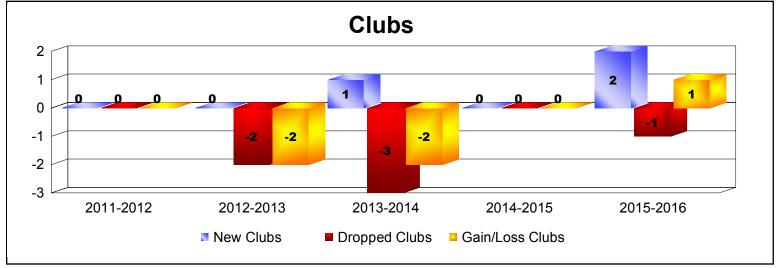
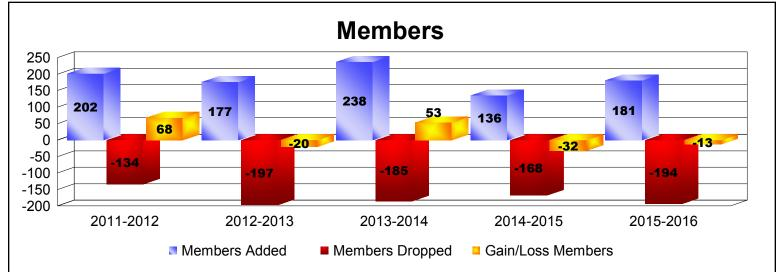
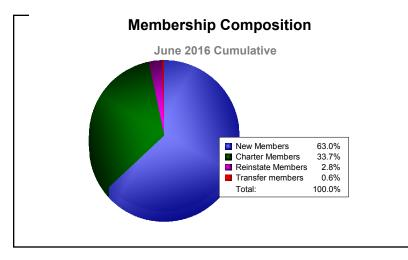
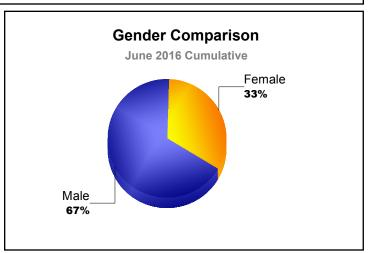
District LC 11 As of June 2016 Cumulative

Year	New Clubs	Dropped Clubs	Gain/ Loss Clubs	New Members	Charter Members	Reinstate Members	Transfer Members	Total Member Added	Total Members Dropped	Gain/ Loss Members
2011-2012	0	0	0	186	0	6	10	202	-134	68
2012-2013	0	-2	-2	170	0	4	3	177	-197	-20
2013-2014	1	-3	-2	142	34	58	4	238	-185	53
2014-2015	0	0	0	111	0	20	5	136	-168	-32
2015-2016	2	-1	1	114	61	5	1	181	-194	-13
Average	1	-1	-1	145	19	19	5	187	-176	11









MBR0065 Page 1 of 1 9/15/2016 10:42:08AM